



Introduction

The ET-2268 provides 4 Form A signal Relay output and 4 Form C signal Relay Output channels. With 2 Ethernet ports, The ET-2268 allows daisy chain connection which permits the flexibility in locating devices, eases installation and lowers infrastructure costs. This module include 8 LED indicators that can be used to monitor the Relay Output status, and options are provided that allow power-on and safe Digital Output values to be configured. It features 8 kV ESD, 4 kV EFT and 3 kV surge protection to enhance noise protection capabilities in industrial environments. The ET-2268 is the ideal solution for small signal switching.

System Specifications _

System				
CPU	32-bit ARM			
Communication				
Ethernet Port	2 x RJ-45, 10/100 Base-TX, Switch Ports			
Protocol	Modbus TCP, Modbus UDP			
Security	Password and IP Filter			
I/O Pair Connection	Yes (Push, Polling)			
Dual Watchdog	Yes, Module, Communication (Configurable)			
LAN Bypass	Yes			
LED Indicators				
System Running	Yes			
Ethernet Link/Act	Yes			
DI/DO status	Yes			
2-Way Isolation				
Ethernet	1500 V _{DC}			
I/O	3000 VDC			
EMS Protection				
ESD (IEC 61000-4-2)	± 8 kV Contact for Each Terminal and ± 16 kV Air for Random Point			
EFT (IEC 61000-4-4)	±4 kV for Power Line			
Surge (IEC 61000-4-5)	±3 kV for Power Line			
Power				
Reverse Polarity Protection	Yes			
Powered from Terminal Block	+10 ~ +30 VDC			
Consumption	2.9 W (Max.)			
Mechanical				
Dimensions (L x W x H)	127 mm x 33 mm x 99 mm			
Installation	DIN-Rail Mounting			
Environment				
Operating Temperature	-25 ~ +75°C			
Storage Temperature	-30 ~ +80°C			

Terminal

No.

02

04

06

08

10

12

14

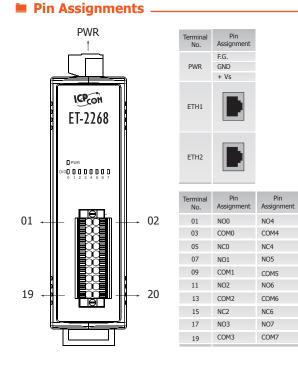
20

16

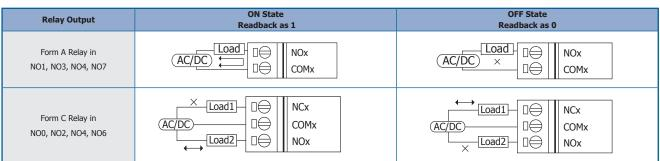
18

I/O Specifications _____

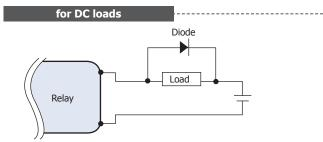
Relay Output				
Channels		8 (Form A x 4, Form C x 4)		
Relay Type		Signal Relay		
Form A	Contact Rating	2 A @ 30 VDC 0.24 A @ 220 VDC 0.25 A @ 250 VAC		
	Min. Contact Load	10 mA @ 20 mV		
	Contact Material	Siler Nickel, Gold-covered		
	Operate Time	3 ms (Typical)		
	Release Time	4 ms (Typical)		
	Mechanical Endurance	10 ⁸ ops		
	Electrical Endurance	2 x 10 ⁵ ops		
Form C	Contact Rating	2 A @ 30 VDc 0.24 A @ 220 VDc 0.25 A @ 250 VAc		
	Min. Contact Load	10 mA @ 20 mV		
	Contact Material	Siler Nickel, Gold-covered		
	Operate Time	3 ms (Typical)		
	Release Time	4 ms (Typical)		
	Mechanical Endurance	10 ⁸ ops		
	Electrical Endurance	2 x 10 ⁵ ops		
Surge Strength		2000 VDC		
Power-on Value		Yes, Configurable		
Safe Value		Yes, Configurable		

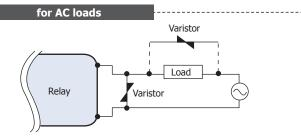


Wire Connections



Note: When inductive loads are connected to the relays, a large counter electromotive force may occur when the relay actuates because of the energy stored in the load. These flyback voltages can severely damage the relay contacts and greatly shorten the relay life. Limit these flyback voltages at your inductive load by installing a flyback diode for DC loads or a metal oxide varistor for AC loads.





Ordering Information

ET-2268 CR

Ethernet I/O Module with 2-port Ethernet Switch, 4-ch Form A Relay Output and 4-ch Form C Relay Output (RoHS)

Related Products.

	NS-205 CR	Unmanaged 5-Port Industrial Ethernet Switch with Power Input +10 \sim +30 VDC (RoHS)
	NS-208 CR	Unmanaged 8-port Industrial 10/100 Base-TX Ethernet Switch with Power Input +10 \sim +30 VDC (RoHS)
I	DIN-KA52F CR	24 V/1.04 A, 25 W Power Supply with DIN-Rail Mounting (RoHS)
X	GPSU06U-6	24 V/0.25 A (max.) Power Supply