

JetNet 5310G

Industrial 8 PoE + 2G Combo Managed High Power IEEE802.3at PoE Switch























- 8 10/100 Base TX PoE ports and 2 Gigabit RJ/ SFP combo ports
- IEEE 802.3af 15.4W / IEEE 802.3at 30W High Power PoE
- 120W total power budget for High-power PoE camera
- SFP ports support 100/1000 Mbps with Digital Diagnostic Monitoring (DDM) to monitor long distance fiber quality
- All ports support Korenix patented RSR with 5ms recovery time, and MSR for up to 4 x 100M Rings and 2 Gigabit Uplink Rings
- Advanced management by LACP/VLAN/GVRP/QoS/IGMP/ Private VLAN/QinQ/Snooping/Rate Control/Online Multi-Port Mirroring/DHCP
- Advanced Security system by Port Security, Access IP list, SSH and HTTPS Login
- Event Notification through E-mail, SNMP trap and SysLog
- IEEE 802.1AB LLDP and optional Korenix NMS software for auto-topology and group management
- Cisco-Like CLI, Web, SNMP/RMON for network management
- Multiple event relay output for enhanced device alarm control
- Hi-Pot Isolation Protection for ports and power
- Industrial heat dispersing design, -40~75°C wide operating temperature

Overview

Korenix JetNet 5310G, the revolutionary DIN Rail type industrial Gigabit managed Power over Ethernet Switch is designed with eight 10/100TX PoE injector ports and two Gigabit RJ-45 / SFP combo ports for highly critical PoE applications such as real time IP video surveillance, WiMAX systems and Wireless APs. All of the 8 ports of the switch are compliant with both IEEE 802.3af PoE and IEEE 802.3at high power PoE standards and can deliver up to 15.4W and 30W power per port to enable the high-power requiring devices, such as Wireless APs, PTZ and dome network cameras, etc.

The two Gigabit Ethernet combo ports provide high speed uplink to connect with higher level backbone

switches with Korenix MSRTM network redundancy technology, while ensuring the reliability of video transfer through the exclusive 5ms recovery time. By supporting various connection types, including 10/100/1000Mbps RJ-45 copper or 100Mbps, 1000Mbps Fiber, the Gigabit uplink ports further enlarge the ring infrastructure.

With IFC 61000-6-2 / 61000-6-4 Heavy Industrial FMC

With IEC 61000-6-2 / 61000-6-4 Heavy Industrial EMC certified design, including robust enclosure and -40~75°C wide operating temperature range, JetNet 5310G ensures high performance of the surveillance network under vibrating and shock environments in rolling stocks, traffic control systems and other harsh surveillance applications.

Driving the IP Surveillance Market

Since the ratification of the Power over Ethernet standard in 2003, the PoE technology becomes a trend; more devices adopt PD function to obtain power through Ethernet cable eliminating the need of running separate power wirings to a remote device. The JetNet 5310G is equipped with the new PSE solution, compliant with IEEE 802.3af, IEEE 802.3at 2-event or IEEE 802.3at 2-event with LLDP standards, as well as forced mode powering mode for legacy Power over Ethernet cable devices. The 8 PoE ports support LLDP power negotiation function or 2-event classification of IEEE 802.3at PoE plus, and can therefore deliver up to 30W power per port and 120W per unit at 75°C operating temperature, to drive the IP cameras for cross-street monitoring or WiMAX systems for internet access at train stations, airports or Hot-spots.



Industrial Intelligent NMS

Rackmount PoE Plus

Industrial PoE Plus

Industrial 12-24V

Industrial PoE Switch

Rackmount

Gigabit Managed Switch

Managed Ethernet

Switch Entry-level

Wireless Outdoor AP

Embedded PoE/Router Computer (LINUX)

Industrial Communication Computer (WIN/LINUX)

Ethernet/PoE/ Serial Board

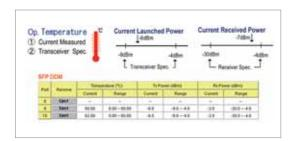
Ethernet I/O Serve

Media Converter Serial Device

Server SFP Module

Din Rail

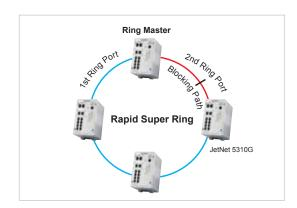
100/1000Mbps DDM SFP Transceiver for High Quality Monitoring



The SFP socket of the JetNet 5310G supports 100Mbps and 1000Mbs SFP type fiber transceivers with speed detection and independent indication. Moreover, it supports DDM (Digital Diagnostic Monitoring) type SFP transceivers allowing users to diagnose optical cable transmission problem through maintenance and debugging of the optical signal quality by DDM without the need of an extra optical cable analyzer, as a result greatly saving time and system costs.

Rapid Super Ring (RSRTM) Technology

The JetNet 5310G supports Rapid Super Ring technology, which is the 2nd generation of Korenix Ring Redundancy technology. The recovery time is greatly improved from 30ms to few ms for both copper and fiber ring. The Ring master can be auto-selected by RSR engine. The 1st ring port of the R.M. is the primary path while the 2nd ring port of the R.M. is the block path. Once the primary path fails, the 2nd path will be recovered within few ms. Besides, the restoration time is also shortened to zero in the R.M. auto-selection mode.

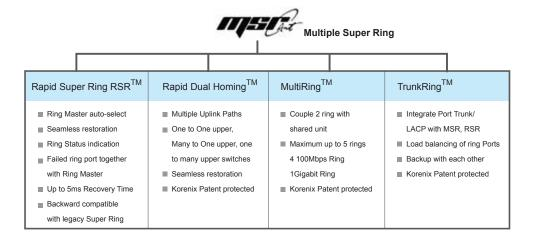




Comprehensive Redundant Solutions – Multiple Super Ring (MSRTM)

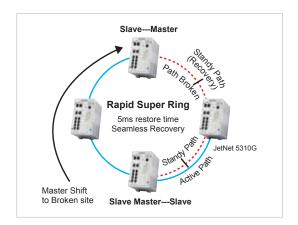
JetNet 5310G also supports advanced Ring technology – M.S.R. (Multiple Super Ring) which includes various new technologies for different network redundancy applications and structures. The supported MSR allows JetNet 5310G aggregating up to 5 Rapid Super rings includes 4 Fast Ethernet plus 1 Gigabit Ethernet rings into one switch. With the MSRTM technology, a node can be configured to multiple rings with the failover time. In addition, users can extend the ring topology by adding hundreds of JetNet managed switches to meet the large-scale network needs without compromising

the network speed. The MSRTM also allows JetNet 5310G managed switch to easily connect with core management switches via standard Rapid Spanning Tree Protocol (RSTP) or through multiple paths or nodes to increase the reliability by RDHTM (Rapid Dual Homing) technology. By integrating MSRTM and LACP (Link Aggregation Control Protocol), the JetNet series can enhance the link ability and increase the overall link capacity. Two or more Fast Ethernet connections are combined in order to increase the bandwidth and to create a resilient and redundant link.



Seamless Ring Port Restoration

Seamless restoration is a new Korenix patented technology which can restore a failed ring without causing any loop problem, topology change and packet loss. With a zero second restoration time, this mechanism eliminates any unstable status and guarantees the applications running non-stop.



Rapid Dual Homing (RDHTM) Technology

Rapid Dual Homing is also an important feature of Korenix new generation Ring technology. It supports ring coupling with other vendors devices. Moreover, providing easy configuration and multiple redundancies, the failover time is much faster and the restoration time is zero ms. Uplinks can be auto detected and gathered into groups. In each group uplinks are sorted into primary,

secondary and standbys based on their link speed. The uplink with the highest speed is more likely to be active path for data transmission. Link aggregation is also integrated into RDHTM. An uplink connection can be a single link or several links aggregated as a trunk, which provides better redundancy and link capacity.

Industrial Intelligent NMS

Rackmount PoE Plus

Industrial PoE Plus Switch

Industrial 12-24V PoF Swite

Industrial PoE Switch

Rackmount

Gigabit
Managed

Switch

Managed
Ethernet
Switch

Entry-level

Wireless Outdoor AF

Embedded PoE/Router Computer (LINUX)

Industrial Communication Computer (WIN/LINUX)

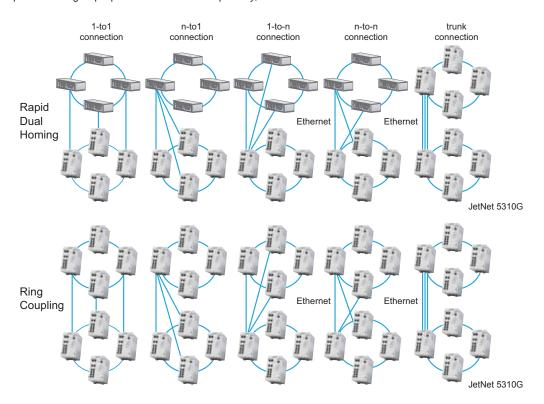
Ethernet/PoE/ Serial Board

Ethernet I/O Serve

Serial Device Server

SFP Module

Din Rail Power Suppl



Link Aggregation Control Protocol


Link Aggregation Control Protocol allows users grouping multiple Ethernet ports in parallel to increase the link bandwidth. The aggregated ports can be viewed as one physical port, so that the bandwidth is higher than just one single Ethernet port. The member ports of the same trunk group can balance the loading and backup with each other. The LACP feature is usually used when higher bandwidth is needed for the backbone network. This is a cost-effective way for transferring much more data.







$TrunkRing^{TM}$

TrunkRing is a new feature in MSR which merges the two technologies of RSR and link aggregation. It takes advantages of aggregation to enhance the link redundancy, while increasing the link speed. The ring will open only if all the aggregated links are broken. Link aggregation can be achieved by either static trunk or LACP. Not all the link sections in a TrunkRing need to be the same. Ring links can be either symmetric or asymmetric. Some are a single path, and the others are aggregated by links where the number of links in a trunk group can be different. Users can enhance the link redundancy at different locations in accordance to the need. The link with less speed is more likely to be used as the backup path for restoring the network to full play capacity.

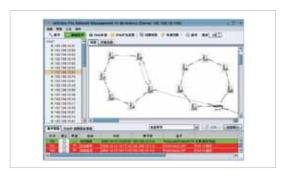




Auto Topology Discovery & Efficient Management through LLDP and Korenix NMS



JetNet 5310G supports topology discovery or LLDP (IEEE 802.1AB Link Layer Discovery Protocol) function that can help users to discover multi-vendor's network devices on the same segment by an NMS system which supports LLDP function. With LLDP function, NMS can easily maintain the topology map, display port ID, port description, system description, VLAN ID and so on. Once a link failure happens, the topology changed



events are updated to the NMS to help users easily maintain the network system. Like as the Korenix NMS, not only supports topology discovery, it also d elivers group IP assignment, firmware upgrade, configuration files backup / restore ,SNMP MIB Broswer /compile, MSRTM group management and also allows user to export topology map to drawing file-JPEG, BMP, PNG or PDF for other application.

Outstanding Management and Enhanced Security

The JetNet 5310G provides various network control and security features to ensure the reliable and secure network connection. To optimize the industrial network environment the switch supports advanced network features, such as Tag VLAN, Private VLAN, QinQ, IGMP Snooping, Quality of Service (QoS), Link Aggregation Control Protocol (LACP), Rate Control, etc. The PoE switch can be smartly configured through Korenix View, Korenix NMS (Korenix's advanced management utility), Web Browser, SNMP,

Telnet and RS-232 local console with its command like interface. The failure notifications are sent through e-mail, SNMP trap, Local/Remote system log, Multiple event alarm relay.

To avoid hacker's attacks and ensure the secure data transmission, JetNet 5310G series features DHCP client, DHCP server with IP and MAC binding, 802.1X Access Control, SSH for Telnet security, IP Access table, port security and many other security features.

Industrial Intelligent NMS

Rackmount PoE Plus

Industrial PoE Plus

Industrial 12-24V

Industrial PoE Switch

Rackmount

Gigabit Managed

Switch

Managed
Ethernet

Switch
Entry-level

Wireless

Outdoor AP

PoE/Router Computer (LINUX)

Industrial Communication Computer (WIN/LINUX)

Ethernet/PoE/ Serial Board

Ethernet I/O Server Media

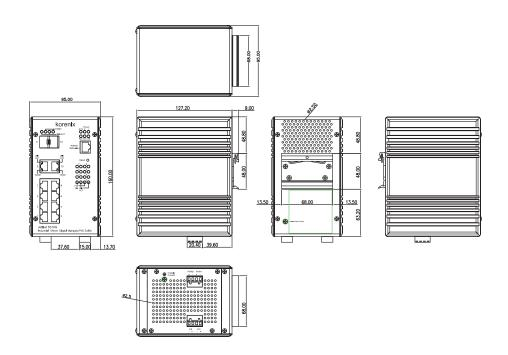
Converter
Serial Device

SFP Module

Server

Din Rail Power Supply

Dimensions (Unit = mm)





Specification

Technology

Standard:

IEEE 802.3 10 Base-T Ethernet

IEEE 802.3u 100 Base-TX Fast Ethernet

IEEE 802.3u 100 Base-FX Fast Ethernet Fiber

IEEE 802.3ab 1000 Base-T

IEEE 802.3z Gigabit Fiber

IEEE 802.3x Flow Control and Back-pressure

IEEE 802.3af Power over Ethernet

IEEE 802.3at High power Power over Ethernet

IEEE 802.1AB Link Layer Discovery Protocol (LLDP)

IEEE 802.1p Class of Service (CoS)

IEEE 802.1Q VLAN and GVRP

IEEE 802.1QinQ

IEEE 802.1D-2004 Rapid Spanning Tree Protocol (RSTP)

IEEE 802.1s Multiple Spanning Tree Protocol (MSTP)

IEEE802.3ad Link Aggregation Protocol (LACP)

IEEE802.1x Port Based Network Access Protocol

IEEE 1588 Precision Time Protocol

System Performance

Switch Technology: Store and Forward Technology with 32Gbps Switch Fabric.

32Gbps Switch Fabric.

System Throughput: 8.3Mega packet per second **CPU performance:** 32 bits ARM-9E running at 180 Mhz

and performance up to 200MIPS; Embedded hardware

based watch-dog timer.

System Memory: 8M bytes flash ROM, 64M bytes SDRAM. **Transfer packet size:** 64 bytes to 1522 bytes (includes

double VLAN tag).

MAC Address: 8K MAC address table.

Packet Buffer: 1M bits shared memory for packet buffer. Forwarding performance: 14,880 pps for Ethernet and 148,800 pps for Fast Ethernet, 1488,100 pps for Gigabit

Ethernet

Environment Monitoring: Embedded board-level thermal

detector for system temperature monitoring

System Management

Configuration and monitoring interface: Telnet, local RS-232 console, Web- browser interface, SNMP, Trap and SMTP interface.

Cisco-Like CLI, Telnet, Web, TFTP/Web Update for firmware and configuration backup and restore, DHCP Client, warm start, factory default, Admin password, Port Speed/Duplex Control, status, statistic, MAC address table display, static MAC, Aging time, SNMP v1, v2c, v3, Traps and RMON groups 1.2.3.9.

Telnet & Local Console: Supports command line interface with Cisco like commands and maximum 4 sessions; the telnet interface also supports SSH

SNMP: v1, v2c, v3 with SNMP trap function, trap station up to 4 and can be manually configured the trap server IP address

SNMP MIB: MIBII, Bridge MIB, Ethernet-like MIB, VLAN MIB, IGMP MIB, Korenix Private MIB

Korenix Utility: Supports Korenix View and Korenix NMS with IEEE 802.1AB Link Layer Discovery Protocol for device and link auto-topology discovery

Network Time Protocol: Supports NTP protocol with daylight saving function and localized time sync function.

Management IP Security: IP address security to prevent unauthorized access

E-mail Warning: 4 receipt E-mail accounts with mail server authentication

System Log: Supports both Local or remote Server with authentication

Network Performance

Port Configuration: Port link Speed, Link mode, current status and enable/disable.

Port Trunk: IEEE 802.3ad port aggregation and static port trunk; trunk member up to 8 ports and maximum 5 trunk groups include Gigabit Ethernet port

VLAN: IEEE 802.1Q Tag VLAN with 256 VLAN Entries and provides 2K GVRP entries

 $3\ \text{VLAN}$ link modes- $\text{Trunk},\ \text{Hybrid}$ and Link access

Private VLAN: Direct client ports in isolated/community

VLAN to promiscuous port in primary VLAN

IEEE802.1 QinQ: Supports Double VLAN Tag function for implementing Metro Network topologies

Class of Service: IEEE 802.1p class of service; per port 4 priority queues.

Traffic Prioritize: Supports 4 physical queues, weighted fair queuing (W.R.R.) and Strict Priority scheme, which follows 802.1p CoS tag and IPv4 ToS/ DiffServ information to prioritize the traffic of your industrial network

IGMP Snooping: IGMP Snooping v1/v2c /v3 for multicast filtering and IGMP Query mode; also support unknown multicasting process forwarding policies- drop, flooding and forward to router port

Rate Control: Ingress/Egress filtering for Broadcast,

Multicast, Unknown DA or All packets

Port Mirroring: Online traffic monitoring on multiple selected ports

Port Security: Port security to assign authorized MAC to specific port

DHCP: DHCP Client, DHCP Server with IP & MAC Address binding, DHCP relay and port based DHCP server. **IEEE 802.1x:** Port based network access control

Power over Ethernet

PoE Standards: IEEE 802.3af / IEEE 802.3at

End-span wiring architecture

PoE Operating Mode: Auto mode: Auto detects and powering by IEEE 802.3af, IEEE 802.3at 2-event / 2-event plus LLDP behaviors

Forced mode: User configured power consumption without detection, classification

PoE forwarding conductor: V+: RJ-45 conductor 3,6

V-: RJ-45 conductor 1,2

Power forwarding ability: IEEE 802.3af: 15.4w /port, IEEE 802.3at:30w/port

PoE System Power Budget: 120W @ 75°C, 95% Humidity, DC 48V power input

Power Budget Control: Port-based system power budget control with first plug-in high priority mechanism.

Network Redundancy
Multiple Super Ring (MSR)TM: New generation Korenix Ring Redundancy Technology, Includes Rapid Super Ring, Rapid Dual Homing, TrunkRing $^{\text{TM}}$, MultiRing $^{\text{TM}}$ and backward compatible with legacy Super RingTM

Rapid Dual Homing (RDH)TM: Multiple uplink paths to one or multiple upper switch

TrunkRing™: Integrates port aggregation function in ring path to get higher throughput ring architecture

MultiRing™: Couple or multiple rings: JetNet 5310G supports up to 4 100M rings and 2 Gigabit rings in single switch

Rapid Spanning Tree: IEEE802.1D-2004 Rapid Spanning Tree Protocol. Compatible with Legacy Spanning Tree and

IEEE 802.1w multiple spanning tree

Interface

Enclosure Port: 10/100Mbps PSE port: 8 x RJ-45 Gigabit Ethernet port: 2 x RJ-45 with auto MDI/MDI-X function

100Mbps / 1000Mbps Fiber port : 2 x SFP Socket for SFP fiber transceiver with Hot-swappable and D.D.M. functions Console port: 1 x RJ-45 for system configuration.

Digital Input / Relay Output port: 4-Pin removable terminal block connector

Power input port: 4-Pin removable terminal block connector. Cables: 100 Base-TX: 2-pairs UTP/STP/FTP Cat.5 cable,

EIA/TIA-568B 100-ohm (100m) 1000 Base-T: 4-pair UTP/STP/FTP Cat.5e cable, EIA/TIA-568B 100-ohm (100m)

Uses STP or FTP cable can provide higher electromagnetic resistance to correspond vertical market standard, such as railway EMC - EN50121-4.

Digital Input: Digital Input (Hi): DC 11V~30V

Digital Input (Low): DC 10V~0V

Supports sink type signal input with photo-coupler isolation.

Relay Output: Dry Relay output: 0.5A / DC 24V. Supports Multiple Events Binding trigger function. Diagnostic Indicators: Power: Green On: (System power applied)

D.I.: Green On (digital signal high level is detected)

D.O.: Red On. (relay active and form as)

Sys: Green On (System Ready), Blinking (System perform firmware upgrade)

R.S. (Ring status): Green on (Ring normal) / Blinking (Ring with wrong port), Yellow on (Ring abnormal) / Blinking (device's ring port failed)

LNK (Link): Green on, ACT (Active): Green Blinking

PoE: Yellow on (PoE is applying power)

Power Requirements

System power inquire: Input Range: DC 46~57V; Inrush current: 64A / DC 46V input, 76.4A / DC 57V input. Power system type: Passive power source Power Consumption: 15Watt without PD loading.

Mechanical

Installation: DIN-Rail mounting

Case material: Steel metal with Aluminum heat-dissipate panel

Ingress Protection –grade 30

Dimension (mm):

95 (W) x 127(D) x 160 (H) - w/o DIN Rail Clip 95 (W) x 136.2(D) x 160 (H) - w/ DIN Rail Clip

Weight: 1.28Kg **Environmental**

Operating Temperature: -40 ~75°C: 120Watts Operating Humidity: 0% ~ 95%, non-condensing Storage Temperature: -40 ~ 85°C, 0% ~90% Humidity

Hi-Pot: DC 2.25KV for power to chassis ground, Ethernet port to chassis ground

Regulatory Approvals EMC: IEC /EN61000-6-2, IEC/EN61000-6-4 Heavy Industrial

FMC EMI:

FCC Class A, CE/ Class A

FMS:

IEC/EN61000-4-2, IEC/EN61000-4-3, IEC/EN61000-4-4, IEC/EN61000-4-5, IEC/EN61000-4-6, IEC/EN61000-4-8,

IEC/EN61000-4-9 Warranty: Global 5 years Industrial Intelligent NMS

Rackmount PoE Plus

Industrial PoE Plus

12-24V

Industrial PoE Switch

Rackmount L3/L2 Switch Gigabit

Managed Switch

Managed Ethernet Switch

Entry-level

Wireless Outdoor AP

PoE/Router (LINUX)

Industrial Communication (WIN/LINUX)

Ethernet/PoE/

Ethernet

Media Serial Device

Server SFP Module

Din Rail

Ordering Information

JetNet 5310G Industrial 8 PoE + 2 Gigabit Combo Managed High Power IEEE802.3at PoE Switch, -40~75°C

Includes:

- JetNet 5310G
- DIN Rail kit
- Quick Installation Guide
- CD user manual