

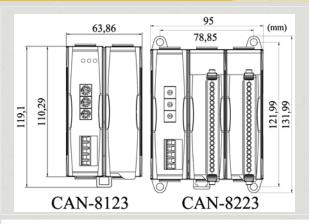
CANopen Series Products

CANopen Remote I/O Unit with 1/2 I/O Expansions

CE FC



CAN-8123 / CAN-8223



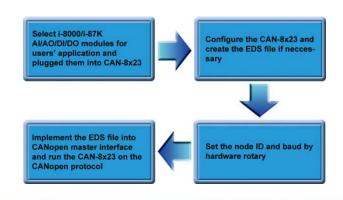
Dimensions

The CAN-8123/CAN-8223 main control unit are specially designed for the slave devices of CANopen protocol. It follows the CANopen Spec DS-301 V4.02 and DSP-401 V2.1, and supplies many features for users, such as dynamic PDO, EMCY object, error output value, SYNC cyclic and acyclic ... etc. The CAN-8123 and CAN-8223 supports 1 and 2 slots for I/O expansion and suits with a lot of ICP DAS DI / AI / DO / AO modules. User can choose DI/DO/AI/AO modules of I-87K series or I-8000 series to fit the customized practice applications. In addition, we also provide CAN-8x23 Utility to allow users to create the EDS file dynamically.

Features

- NMT: Slave
- Error Control: Node Guarding/Heartbeat Producer
- No. of SDOs: 1 Server, 0 Client
- No. of PDOs: 16Rx, 16Tx
- PDO Modes: Event Triggered, Remotely requested, Cyclic and Acyclic SYNC
- Emergency Message available
- CANopen Version: DS-301 v4.02
- Device Profile: DSP-401 v2.1
- Produce EDS file Dynamically
- CAN, ERR, and Tx/Rx LED indicator
- Support Hot Swap and Auto-Configuration for high profile I-87K I/O modules

Design Flowchart

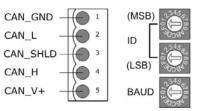


Utility Features



CAN-8x23 main unit can be plugged in the I-8K/I-87K IO modules to create a customized CANopen slave device and application. The CAN-8x23 Utility tool can configure the IO connection path, assembly and application objects information and create the EDS file of the device.

Pin Assignments



ID: Node ID Baud: Device Baud Rate

Rotary Switch Value	Baud rate (K BPS)
0	10
1	20
2	50
3	125
4	250
5	500
6	800
7	1000





Hardware Specifications

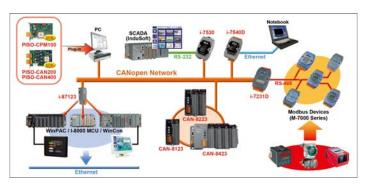
Model Name	CAN-8123	CAN-8223		
Hardware				
CPU	80186, 80 MHz or compatible			
SRAM/Flash/EEPROM	512 KB / 512 KB / 2 KB			
NVRAM	31 bytes (battery backup, data valid for up to 10 years)			
RTC (Real Time Clock)	Yes			
Watchdog	Watchdog IC			
Expansion Slot	1 slot	2 slots		
CAN Interface				
Controller	NXP SJA1000T with 16 MHz clock			
Transceiver	NXP 82C250			
Connector	5-pin screwed terminal block (GND, CAN_L, CAN_SHLD, CAN_H, V+)			
Baud Rate (bps)	10 k, 20 k, 50 k, 125 k, 250 k, 500 k, 800 k, 1 M (By rotary switch)			
Transmission Distance (m)	Depend on baud rate (for example, max. 1000 m at 50 kbps)			
Isolation	3000 V _{DC} for DC-to-DC, 2500 Vrms for photo-couple			
Terminator Resistor	Jumper for 120 Ω terminator resistor			
Specification	ISO-11898-2, CAN 2.0A			
Protocol	CANopen DS-301 ver4.02, DS-401 ver2.1			
LED				
Round LED	PWR LED, RUN LED, ERR LED			
Power				
Power supply	Unregulated $+10 \sim +30 \text{ V}_{DC}$			
Mechanism				
Installation	DIN-Rail	DIN-Rail, Wall Mounting		
Dimensions	64mm x 119mm x 91mm (W x L x H)	95mm x 132mm x 91mm (W x L x H)		
Environment				
Operating Temp.	-25 ~ 75 °C			
Storage Temp.	-30 ~ 80 °C			
Humidity	10 ~ 90% RH, non-condensing			


LED Indicators

LED	Description
PWR	Indicate the status of power supply
RUN	Indicates the status of the physical layer
ERR	Indicates the condition of the CANopen network state mechanism

Application

Hot Swap & Auto-configuration





Ordering Information

CAN-8123	CANopen Remote I/O Unit with 1 I/O Expansion
CAN-8223	CANopen Remote I/O Unit with 2 I/O Expansions