

World First Industrial Wireless 2.4G+5GHz MESH AP/Router

WA512GM-D

Industrial 2.4G+5GHz 802.1ac Wave 2 Mesh WLAN AP/Router

The WA512GM-D is the first industrial router in the world to adopt the latest MESH WiFi technology for the growing demands of the industrial WiFi network. The MESH WiFi features Self Organizing Network that automatically selects and links different wireless networking devices together by the mesh topology. The WA512GM-D significantly improves network coverage in different corners in a large warehouse with AGV or automated factory with advanced security. Equipped with a high-performance quad-core ARM processor, it can serve dual channels 5GHz IEEE 802.11ac Wave 2 and 2.4G 802.11n WLAN radio at the same time and reaches up to 866M+300Mbps high throughput. Advanced cybersecurity features such as OpenVPN, IPSec, L2TP and GRE tunnel are supported with high throughput. The industrial designs such as slim din-rail mounting, extended -40~70C operation temperature, and PoE power input integrate easily into IoT applications.























Dual Bands Wireless LAN

- · Quad-Core ARM Processor
- IEEE 802.11ac Wave 2, compatible with 802.11a/b/g/n
- Concurrent dual-band 2.4 G+5GHz radio, up to 866Mbps + 300Mbps Bandwidth
- Dual Gigabit Ethernet ports in Router mode for WLAN/LAN to Eth-WAN routing
- Dual 2.4G+5GHz Radio in One Antenna

Qualcomm® Wi-Fi SON Technology

- Self-Healing auto rerouting through multi-hop (up to 4 layers and 7 hops for optimum performance)
- Self-Configuring Plug-and-play via Wireless network with ViewMaster utility
- Easy MESH setup and Group MESH setup
- · MESH Network Status Monitoring
- Autonomous performance optimization (802.11k)
- Interference management via band steering (802.11v)
- · Seamless roaming
- Self-defending (Round-the-clock security)*

Enhanced Cyber Security & Redundancy

- Support Firewall for inbound/outbound traffic
- OpenVPN Server/Client and Key Generation
- IPsec VPN for secure remote connection
- IPSec Performance >150Mbps @256-bit encryption
- · Support L2TP with PPP, PAP, CHAP(LCP, IPCP)
- Support GRE* tunnel
- HTTPs/SSH secure login
- Support TACACS+ multi-user authentication for privileged user management*

Management Features

- Various configuration paths, including Web GUI, Telnet, LAN Utility (ViewMaster) and NMS (NetMaster)
- Support First login password management
- Web GUI for Wireless LAN Setting, Radio On/Off, Band and Frequency selection, SSID/Multiple SSID, SSID Broadcast On/Off
- 1:1 NAT, port forwarding for local traffic protection
- Support SNMPv3 and entity-MIB (RFC4133), MIB II (RFC1213)
- NTP v3 time management
- Wireless Client Router mode for LAN to Wireless WAN NAT
- Client based Fast Roaming up to 100ms

Cloud Management Service

- Support Amazon AWS & Microsoft Azure cloud service
- Support Private IoT cloud and proprietary ThingsMaster cloud service
- Interactive monitoring dashboard and map shows the status, signal strength*, location etc.

Slim & Rugged Design for Industrial IoT Application

- · Slim size Din-Rail mounting design
- · Dual radio in one antenna to save cost for antenna,

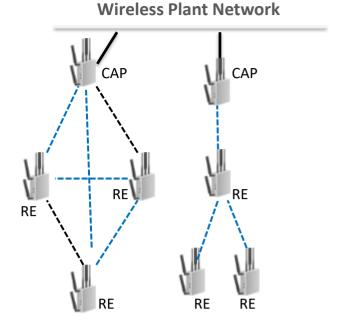
RF cabling and space of the field cabinet

- Effective heat dissipation design for operating in -40~70°C environments
- Power Input 802.3af PD by Industrial PoE switch as a complete wire/wireless solution.
- 24VDC Power input with 9~50V range

✓ MESH WiFi Structure

- Each Mesh AP communicates with each other to automatically find best path for packets transmission.
- CAP- Central AP with WAN connection
- RE- Range Extender connected to CAP directly or indirectly
- Single SSID for all CAP/RE for seamless roaming
- 1 CAP extends up to 7 Range extenders or up to 4 layers for minimum performance
- All devices can be configured as CAP or RE (by default)
- Hop Distance- Max 50M with default omni antenna
- Optional Directional Long-Range antenna for long distance up to 10KM



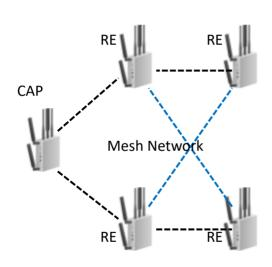


✓ Self-Configuring by ViewMaster Utility

- Simple configuration with 3 steps
 - 1. Select a CAP (Central AP)
 - 2. Auto discovery RE (Range Extender)
 - 3. Group Mesh setting
- Group Mesh SSID and WPA PSK setting
- · Mesh status (signal, channel, uplink) *

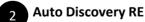






Select a CAP





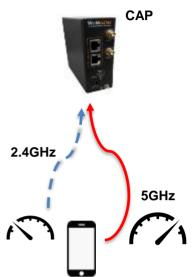


Group Mesh Setting

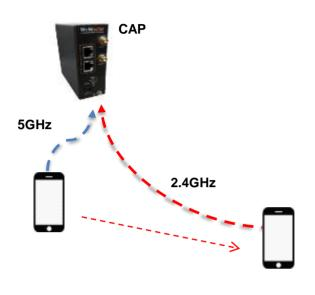




- √ Self-Organized Mesh Network
- 1. Band Steering: Auto select the best performance band and path.
- 2. Concurrent 2.4G+5GHz: AP offers concurrent services of 2.4GHz and 5GHz Bands for different clients with default omni antennas
 - Performance degradation detected- Change uplink to 5GHz

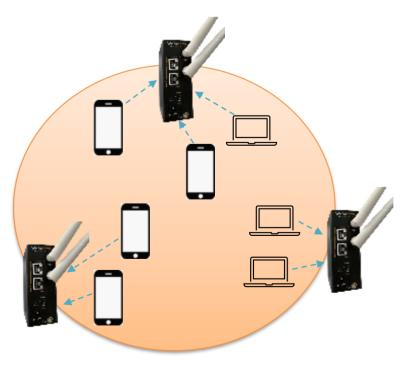


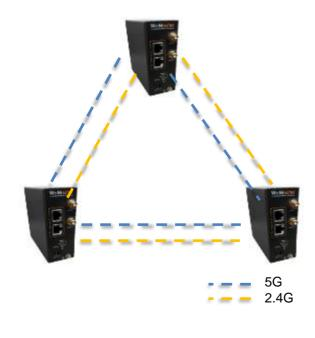
Longer distance detected- Change uplink to 2.4GHz



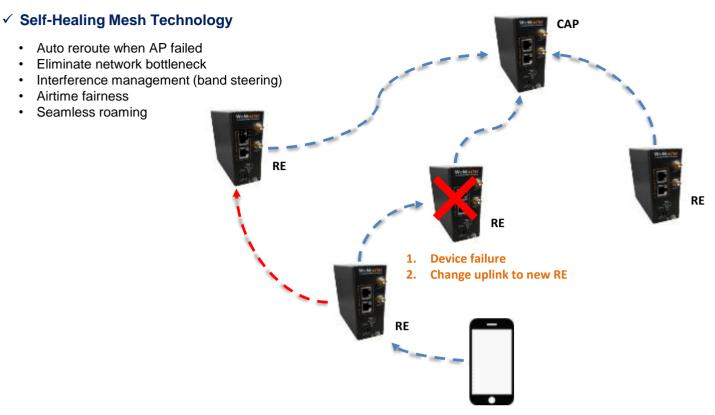
3. AP Steering: the wireless devices are always connected in the best AP via 802.11v Wireless network management





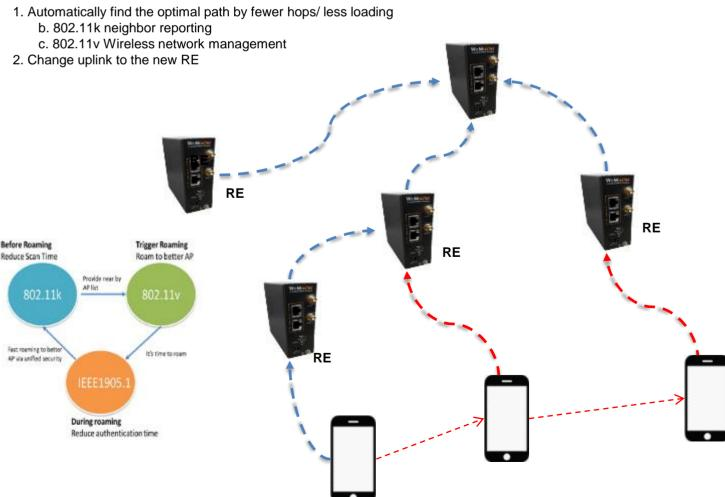


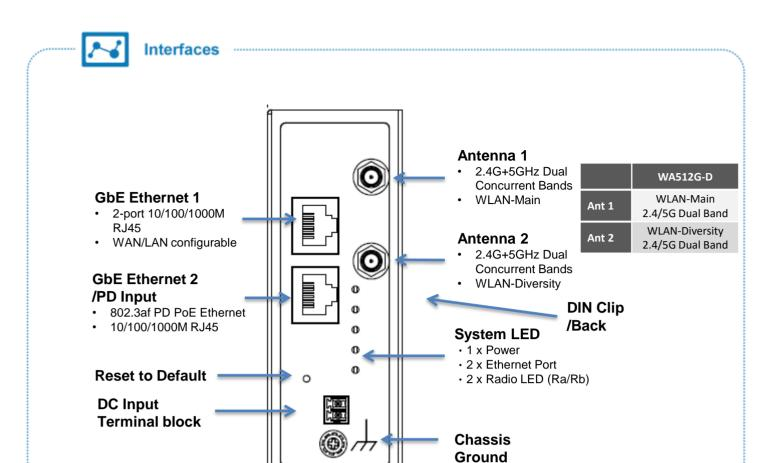


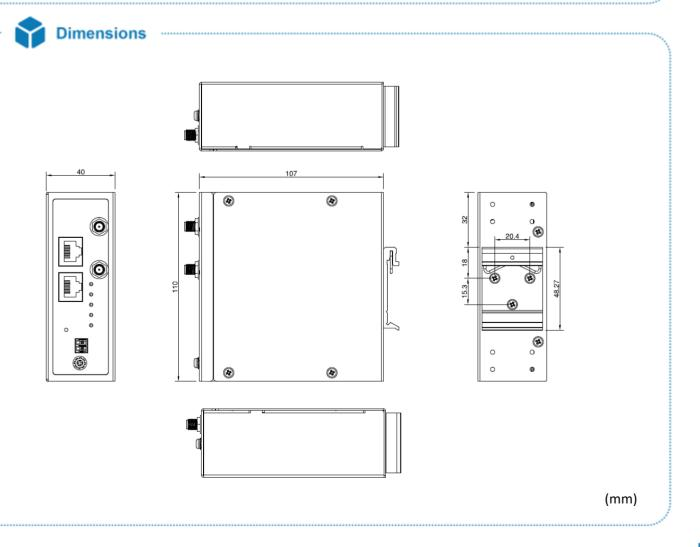


✓ MESH Seamless Roaming

- 802.11k (Radio Resource Measurement): Sends Clients list of neighbors.
- 802.11v (BSS Transition Management Frames): BSS Transition sends clients the new best AP.
- IEEE 1905.1: Enable AP auto-configuration and join the network with a unified security procedure.









Technology								
Standard	IEEE 802.11ac wireless local area network (WLAN), Backward support 802.11n/g/a/b Wireless LAN							
	IEEE 802.3 10Base-T Ethernet							
	IEEE 802.3u 100Base-TX Fast Ethernet							
	IEEE 802.3ab 1000Base-T Gigabit Ethernet Copper							
	IEEE 802.3af PoE							
Interface								
Ethernet Port	2 x 10/100/1000MBase-T RJ45, Auto Negotiation, Auto-MDI/MDIX 1x802.3af PD compliant, Bridge/Router mode Bridge Mode: 1: LAN, 2/PD: LAN, Router Mode: 1: LAN, 2/PD: WAN							
System LED	1x PWR: Green On 2 x Ethernet Ports: Link: Green On, Activity: Green Blinking AP/Client mode: 1x Ra (2.4GHz): AP mode: Green On, Station mode connected: Green Blinking, Station mode/radio disable: Off 1x Rb (5GHz): AP mode: Green On, Station mode connected: Green Blinking, Station mode/radio disable: Off Mesh mode: (WA512GM Series) 1x Ra: Mesh Status: Green On: Uplink existing (for both CAP/RE), Green Blinking: no uplink 1x Rb: Mesh Signal Status: Green ON: signal strong, Green Blinking: signal weak, Off: signal low (need to change position) CAP(Central AP): With connection to internet through Ethernet RE(Range Extender): mesh node with mesh uplink through wireless							
Reset	System Reset(2~6 Seconds) / Default Settings Reset(over 7 Seconds)							
SMA Socket	2x RP-SMA Female Dual 2.4G+5GHz Radio in One Antenna							
Power Input	802.3af PD or Typical 24VDC (9~50VDC) , 2-pin Terminal block							
WLAN Properties								
Processor	Quad-Core CPU, 4x ARM Cortex A7 at 716.8MHz							
Standard	Dual Band 2x2 2.4GHz 802.11n + 2x2 5GHz 802.11ac Radio IEEE 802.11ac/a/b/g/n wave2 MU-MIMO 802.11ac: OFDM (BPSK, QPSK, 16-QAM, 64-QAM, 256-QAM)							
Data Rate	802.11ac: MCS0 ~ 9, max. 866Mbps 802.11b: 11Mbps / 802.11a/g: 54Mbps / 802.11n: MCS0 ~ 15, max. 300Mbps Check detail TX/RX information in User Manual							
Frequency	ISM Band, 2.4GHz: 2.412GHz ~ 2.472GHz 5GHz: 5.180MHz ~ 5.240MHz, 5.745 ~ 5.825MHz(CE: Band 1, FCC: Band 1, 4) 802.11ac 80MHz@5210MHz/5770MHz 2x SMA connector for simultaneous dual bands concurrent							
MIMO	2.4/5GHz: 2T2R MU-MIMO DBDC (Dual Band Dual Concurrent)							
Max. E.I.R.P.	≤20db@2.4G, ≤23db@5G B1, compliant with CE request							
Antenna								
	Frequency: 2400~2500/ 4900~5900 MHz							
	Peak Gain: 2.4GHz: 1.92dBi@2450MHz, 5GHz: 3.4dBi@5150MHz							
WLAN Default Antenna A-WLAN-3-RSM	Direction: Omni							
A-WLAN-3-RSM	Connector: RP SMA Male							
	Dimension: 196xΦ13 mm							

	000 2ct PD: 44 F7V/DC							
Input Voltage	802.3af PD: 44~57VDC Terminal Block : Typical: 24VDC, Range: 9~50VDC, Peak: up to 60VDC							
Power Consumption	Max. 12W / 48VDC Normal load							
Software								
Management	CGI WebGUI, Command Line Interface (CLI)*, IPv4/IPv6*, Telnet, SNMP v1/v2c/v3, DDNS*, DHCP server/client, DHCP Relay*, TFTP, FTP(active/passive)*, System Log, SMTP*, Proxy ARP*, DNS (client/proxy) , PPPOE*							
MESH Wi-Fi	Qualcomm® Wi-Fi SON Technology, Self-healing by auto rerouting through multi-hop, Self-configuring Plug-and-play via ViewMaster, Mesh SSID/WPA PSK Mesh Network Status/Monitor (signal/channel/uplink)							
Traffic Management	Traffic shaping, Flow Control*							
Security	IEEE 802.1X/RADIUS, TLS v1.2, HTTPs/SSH, First login password management WLAN AP Security: Share Key, WPA/WPA2-PSK(Pre-Shared Key), WPA/WPA2 Enterprise Encryption: 64/128-bit WEP(Wired Equivalent Privacy), TKIP(WPA-PSK), AES(WPA2-PSK), MAC Filter*							
Advanced Security	TACACS+*, Multi-user authentication							
Time Management	NTP, SNTP							
WAN/Routing/NAT/Firewall/ VPN	Routing: RIPv2, OSPFv2, VRRPv2* NAT: 1-1 NAT, NAPT(SNAT/DNAT), Port Forwarding, DMZ Firewall: Stateful Inspection firewall, DMZ, IP/Port Filter, MAC ACL* VPN: IPSec, OpenVPN, L2TP, PPTP*, GRE*, >150Mbps IPSec Performance @256-bit encryption, DMVPN*, NHRP*, mGRE* Wireless WAN for LAN to Wireless WAN NAT							
Client Based Fast Roaming	Up to 100ms							
IEEE 802.11r*	Fast BSS Transition (FT)*							
IIoT Industrial Protocol	MQTTS, CoAP*, RESTful API*							
Private Cloud	ThingsMaster, ThingMaster OTA							
Public Cloud	AWS Agent, Azure Agent							
MIB	MIB-II, Entity MIB*, WoMaster Private MIB							
Utility	ViewMaster, NetMaster, Ping, Traceroute							
WLAN Configuration	WLAN Basic Settings: Radio on/off, 2.4G 11n/5G 11ac Band and Frequency selection, SSID/Multi-SSID configuration, SSID broadcast and advanced WLAN settings							
Mechanical								
Installation	DIN Rail							
Enclosure Material	Steel Metal							
Dimension	40 x 110 x 107 mm(W x H x D) / without DIN Rail Clip							
Ingress Protection	IP30							
Weight	660g							
Environmental								
Operating Temperature & Humidity	-40°C~70°C (PD mode) 5%~95% Non- Condensing Note: Power the device by Industrial PoE Switch for high temperature environment.							
Storage Temperature	-40°C~85°C							
MTBF	>200,000 hours at 40º full cycle							
Warranty	3 years							
Approval								
Approvai	CE BED Compliance							
CE	CE RED Compliance EN 55032/55035/EN61000-3-2/EN61000-3-3 EN 301 489-1/17 EN 300 328 EN 301 893: B1 EN 62311 MPE							
FCC	FCC Part 15C (15.247) FCC Part 15E (15.407): B1,B4 CFR 2.1091 FCC Part 15B							
Safety	IEC/EN 62368-1, UL62368-1 *By Request WWW. Womast							

Ordering Information

Model Name	Description
WA512GM-D	Industrial 802.11ac Din-Rail Dual Radio 2.4+5GHz Concurrent Wireless Mesh AP, 802.11ac Wave 2 +802.11b/g/n WLAN, 2GE, Din-Rail, 24VDC Terminal Block
WA512G-D	Industrial 802.11ac Din-Rail Dual Radio 2.4+5GHz Concurrent Wireless AP/Client, 802.11ac Wave 2 +802.11b/g/n WLAN, 2GE, Din-Rail, 24VDC Terminal Block
	Package List
	1 x Product Unit
	2 x WLAN Antenna, White A-WLAN-3-RSM
	1 x Quick Installation Guide
	1 x Attached Din Clip

Outdoor Model	Description
WA512G-IP67-U	Industrial Dual Radio 2.4G +5GHz Concurrent Wireless AP, 802.11ac Wave 2 + 802.11b/g/n WLAN, 2GE, USB, IP67 Enclosure, US-plug
WA512G-IP67-E	Industrial Dual Radio 2.4G +5GHz Concurrent Wireless AP, 802.11ac Wave 2 + 802.11b/g/n WLAN, 2GE, USB, IP67 Enclosure, EU-plug
WA512GM-IP67-U	Industrial Dual Radio 2.4+5GHz Concurrent Wireless MESH AP, 802.11ac Wave 2 + 802.11b/g/n WLAN, 2GE, USB, IP67 Enclosure, US-plug
WA512GM-IP67-E	Industrial Dual Radio 2.4+5GHz Concurrent Wireless MESH AP, 802.11ac Wave 2 + 802.11b/g/n WLAN, 2GE, USB, IP67 Enclosure, EU-plug





Outdoor WLAN Directional Antennas

- 2.4Ghz / 5.8Ghz Wireless Access Point to Point
- High Gain, Long Distance Coverage
- Vertical Polarization, 50Ω Input Impedance
- IP65 Protection Enclosure and Prevention of Rust
- -40°C ~ +60°C operation temperature
- 190 * 190*30 mm (LxWxH)
- N Type Female Connector
- Two 1-meter RF Cables (C-RF-LMR200-NM_NM-1M)



Model	Frequency	Transmission	Gain	Max. Distance	Beam		
A-D1T1R-2.4GHZ-14DB-6KM-NF	2.4 GHz	1T1R	14dBi	6KM	30° for Horizontal Plane and 28° Vertical		
A-D1T1R-5GHZ-12DB-5KM-NF	5.8Ghz	1T1R	12dBi	5KM	40° for Horizontal Plane and 38° Vertical		
A-D2T2R-5GHZ-15DB-6KM-NF	5.8Ghz	2T2R	15dBi	6KM	35° for Horizontal Plane and 16° Vertical		
A-D2T2R-5GHZ-19DB-8KM-NF	5.8Ghz	2T2R	19dBi	8KM	90° for Horizontal Plane and 4° Vertical		

Outdoor Omni Antennas

Model		Frequency	Gain	Enclosure	Dimension	RF Cable
A-2.4/5GHZ-2-RSM-2Mx2		2400-2500/5150~5850	2dBi	IP67	መጸ0X15mm	Two 2-meter RG174 cables RP SMA male connector
A-LTE-2-SM-2M	7	700~960/1710~2690 /2900~3600	2dBi	IP67	Ф80×15mm	Two 2-meter RG174 cables SMA male connector
A-GPS-38-SM-3M	8-	GPS 1575	38dBi	outdoor	50×38×17mm	3M RG174 cable SMA male
A-LORA433-7-SM-3M	ļ	433	7dBi	outdoor	Ф30×175mm	3M RG174 cable SMA male
A-LORA850-925-7-SM-3M		850~925	7dBi	outdoor	Ф30×290mm	3M RG174 cable SMA male

Outdoor Combo Antennas

Model		Frequency (MHz)	Gain (dBi)	Connector	Dimension (mm)	Cable (M)
A-LTE_WLAN_G-4_4-RSM-2M		LTE: 698~960/1710~2690/2900~3600 WLAN: 2400~2483.5/4900~5825 GNSS: 1561.1~1610 (GPS/GLONASS/GALILEO/BEIDOU)	4 4 28	3x SMA Male (LTE/GPS) 2x RP-SMA Male (Wi-Fi)	189x182x107	2
A-LTE_WLAN_G-3_2-RSM-2M		LTE: 698~960/1710~2690 WLAN: 2400~2483.5/4900~5825 GNSS: 1575.42~1610 (GPS/GLONASS)	3 2 28	3x SMA Male (LTE/GPS) 2x RP-SMA Male (Wi-Fi)	110x110x80	2
A-LTE_WLAN_G-5_5-RSM- 1M	P	LTE: 700~2700 WLAN: 2400~2500 GNSS: 1575.42	5 5 28	2x SMA Male (LTE/GPS) 1x RP-SMA Male (Wi-Fi)	70x70x15	1